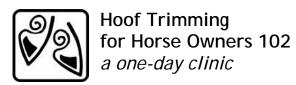
Information for Participants and Auditors



Saturday March 22, 2014 9am-4pm Cash Point Quarter Horses Ardmore, TN

Questions? Contact:

Instructor: Hosts:

Leitha Lee
Leitha@hoofsmart.com
(c) 256-653-6285 call or text
www.hoofsmart.com

Ed and Bonnie Dervage gedervage@ardmore.net (c) 256-426-8779 www.cashpointgh.com

What's this all about?

Join us for a one-day clinic that delivers the fundamental concepts and skills needed to trim a healthy, well-maintained hoof using a rasp and a hoof stand, and to check hoof balance using the sole as a guide. Auditors participate fully in classroom activities and hoof trimming demo, and observe during the hands-on trimming session.

What to wear and bring:

Wear work pants or jeans and sturdy shoes. The hands-on hoof trimming session will involve sharp tools and dirty, smelly, stomping hoofs, so your clothes and shoes may get dirty or torn. No shorts or sandals, please – closed-toe shoes required for safety.

Bring a folding chair, notebook, pen, camera. Other classroom materials will be provided. Take all the photos and video you like!

For participation in the hands-on trimming session:

Close-fitting work gloves and a hoof rasp with handle are required. Bring a hoof stand if you have one. Work gloves, professional quality hoof rasps, and rasp handles will be available for purchase at the clinic. Flip to the last page of this document for a list of other recommended tools, gear, and suppliers.

Lunch and Drinks:

Lunch and hot and cold beverages will be provided and are included in price of admission for both participants and auditors. If you'd like to bring food to share, snacks that don't need refrigeration and that might double as dessert (muffins, cookies, brownies, bagels) are always appreciated!

What's the general plan for the day?

- classroom time with a mix of learning activities and interactive demos
- lunch break
- hoof trimming demonstration with Q&A
- hands-on practice trim at least one hoof from start to finish

What we will cover during the classroom and demo sessions:

Basic procedure and techniques for trimming the hoof wall using a hoof rasp and hoof stand, including:

Hoof anatomy inside and out Backing up the toe
How often to trim Scooping the quarters

Splits, cracks, and flares Beveling or rolling the hoof wall

Safety Checking your work Tool tips and techniques Balancing the hoof

Intermediate-level (102) clinics may cover additional topics as requested:

Trimming diseased or problem hoofs – contraction, navicular syndrome, founder, long toe with under-run heels, underdeveloped digital cushion, thin sole Trimming bars, sole, and frog

Trimming with hoof nippers, hoof knives, and angle grinders

How to get the most out of the clinic:

Take notes and ask questions! The more you put into the learning experience, the more you'll take away from it. Plus, you never know when someone who speaks up with a question or observation might get a fun little prize for bravery!

Take time before and after the clinic to study the videos, articles, photos, and drawings about hoof trimming and hoof health, available for free on the following websites:

Marjorie Smith's articles on www.barefoothorse.com
Paige Poss' articles on www.hoofreehoof.com
Pete Ramey's articles on www.hoofreehob.com
Gene Ovnicek's articles on www.hoofjack.com
Hoofjack videos on www.hoofjack.com

Watch these recommended hoof trimming how-to videos:

Pete Ramey's 'Under the Horse' DVD set, available from www.hoofrehab.com
Gene Ovnicek's 'Natural Balance Hoof Trimming' DVD, available from www.hopeforsoundness.com
Phil Morarre's 'Abrasive Trim Clinic' DVD, available from www.softouchnaturalhorsecare.com
Many of these videos are available to rent at a reasonable cost through www.giddyupflix.com.

Study the hoof care books listed in this article: http://wp.me/pQCvn-21

If you plan to participate in the hands-on trimming, but won't be bringing a horse:

Please let us know in advance that you are planning to participate in the hands-on hoof trimming session, but will not be bringing a horse – so that we can arrange to have a practice horse available.

If you plan to bring your horse (or mule or donkey):

Please let us know in advance that you are planning to bring your horse, so we can prepare to comfortably accommodate him (or her).

Current negative Coggins for each visiting horse must be submitted with clinic registration forms or presented for inspection before unloading horse from trailer – no exceptions.

Plan to arrive 15 minutes early to check in and get your horse settled. Let us help direct you to trailer parking and turnaround.

Please bring your own water bucket and hay from home.

No stallions, ungelded colts, mares with foals at side, or fractious or unhandled horses.

This and that:

No visiting dogs, please. No smoking in the barn area or covered arena. Smoking is allowed on the opposite side of the gravel drive from the barn and covered arena.

Clinic participants and auditors must observe posted barn rules of Cash Point Quarter Horses.

The bathroom is located in the barn below the house, through the door halfway along the wall to your right as you enter the main doorway of the barn.

Inclement weather:

All activities will be under cover inside the barn and covered arena at Cash Point Quarter Horses - the clinic will take place rain or shine. If winter weather threatens, the clinic may be rescheduled – please check hoofsmart.com at 7am on clinic day.

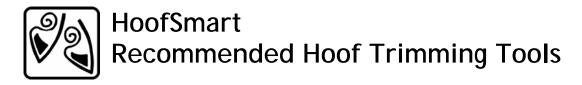
Can I really learn to do this?

Hoof trimming isn't rocket science. Performing a basic trim on healthy, well-maintained hoofs is within the capabilities of virtually everyone with a desire to learn, the proper tools, some horse-handling skills, and a cooperative equine partner.

Some physical stamina and strength is helpful, but many a determined trimmer has used innovative tools and techniques to overcome physical barriers such as arthritis, back problems, and limited mobility.

A motivated owner can often provide higher quality hoof care than a professional who only sees the horse every 4-6 weeks. An owner can tweak and fine-tune a horse's hoofs through day-to-day observation, attention to detail, and knowledge of every quirk under saddle and over varying terrain.

There's quite a difference between having the satisfying ability to tidy up the hoofs of one or two personal horses any time you please, and the demands of having to safely deal with many horses with a range of temperaments, performance and rehabilitation goals, and current and future problems to consider. You can learn the basics in a day, and then spend the rest of your life broadening your experience, deepening your understanding of anatomy and biomechanics, mastering new tools and techniques, and keeping up-to-date with advances in research and diagnostic tools. Welcome to the journey!



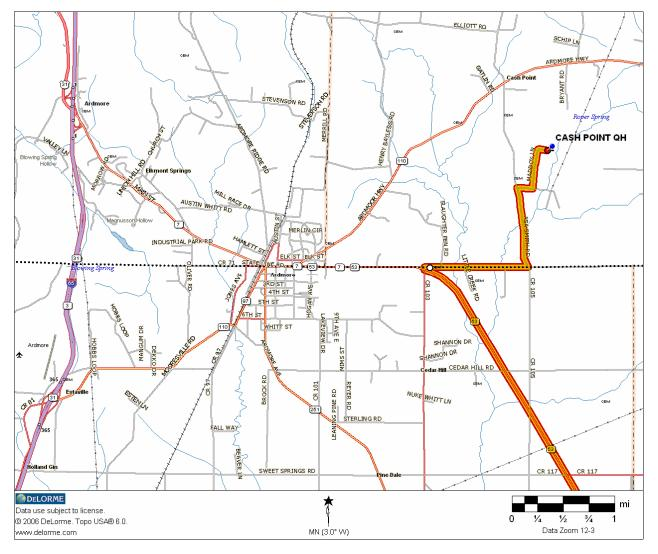
Please note: the list below is for your convenience. The only tools required for participation in the workshop are a hoof rasp and rasp handle. You may bring those items with you, and they will also be available for purchase at the workshop.

Item	Manufacturer	Description	Price	Supplier
Hoof	Equine	Standard	\$185.00	www.nctoolco.com
Stand	Innovations	Hoofjack hoof		
		stand		
Hoof Rasp	Heller	Legend 14"	\$22.50	www.nctoolco.com
Hoof Rasp	Wood-Miller	Super Sharp 14"	\$15.95	www.jeffersequine.com
	N		40.05	
Rasp	Nordic Forge	Twist-on Rasp	\$3.95	www.jeffersequine.com
Handle		Handle	444000	
Farriers	C&M	Cordura Apron	\$112.00	www.nctoolco.com
Apron		with suede		
		patches and		
		safety breakaway		
Hoof	Friedr Diels	snaps	#24.0 F	
Hoof Knives	Friedr. Dick	Gripmaster style,	\$31.95	www.star-ridge.com
Knives	Company	left and right		
Cladrinaria	lotor	handed	\$14.95	
Sharpenin	Istor	4" sharpening steel	\$14.95	www.star-ridge.com
g Steel Crook	Friedr. Dick	Pocket crook	\$11.95	www.star-ridge.com
Sharpener	Company	sharpener	Φ11.95	www.star-nuge.com
Hoof	GE	15" Hoof Nippers	\$201.00	www.nctoolco.com
Nippers	GL	TO HOOF MIPPERS	Ψ201.00	www.nctoolco.com
Mini Half	Oriental	Bonsai Knob	\$29.99	www.amazon.com
Round	Touch	Cutters (set of	Ψ29.99	www.amazon.com
Nippers	100011	two)		
Crease	Lopez	Crease Nail	\$86.00	www.nctoolco.com
Nail Puller	20002	Puller	Ψοσ.σσ	<u>*************************************</u>
Magnet		3" round magnet	\$7.50	www.nctoolco.com
3 3 3 3		(extra magnet for		
		Hoofjack)		
Nipper	W-Brand	Nipper Spring	\$9.99	www.nctoolco.com
Spring				
Rasp Grip	Thera-Flex	Hand Saver Rasp	\$5.65	www.nctoolco.com
		Covers		

Workshop Location - Cash Point Quarter Horses



Hoof Trimming Coaching Day a one-day workshop Saturday Sept. 17, 2011 9:00am-4pm Cash Point Quarter Horses Ardmore, TN



Workshop Location:

Cash Point Quarter Horses 45 Maddox Lane Ardmore, TN 38449

From Huntsville:

Take Hwy 53 north out of Huntsville
Turn sharp R at State Line Rd (just after
Pizza Inn on R)
Drive about 1.1 miles
Turn L on Asa Smith Rd (2nd L)
Turn R on Maddox Rd (first R)
Turn L on Maddox Ln (first L)
Please watch for loose dogs and drive
slowly on Maddox Ln.
Maddox Ln dead-ends at Cash Point Quarter
Horses.

Google map at http://tinyurl.com/5scvde3